

# Simulation and Experimental Research Activities on Airborne Wind Energy Systems at UC3M

Dr. G. Sánchez-Arriaga

Bioengineering and Aerospace Engineering Department Universidad Carlos III de Madrid



August 2018

### Index

- 1. Introduction
- 2. Ongoing activities at UC3M.
  - 2.1 Development of kite simulators.
  - 2.2 Flight testing and aerodynamic characterization

2.3 Dissemination and networking

3. Objectives of the visit and work plan at Freiburg.



# **Introduction**

### Short Bio

- 2004, Minor Thesis (B.S. Aerospace Engineering) on a kite flight simulator based on lagrangian formulation (Journal of Aircraft, 2006).
- 2004-2009 PhD on space tethers and nonlinear waves in plasmas
- **2009-2011** Postdoc on laser/plasma interaction (CEA, Paris)
- 2012-2015 Assistant Professor at UPM: tethers + plasmas + AWE systems.
- 2015 now Ramón y Cajal Research Fellow at UC3M.
  - New group in Space Tethers: one project funded by the Spanish Goverment. Two failed proposals: StG ERC A-ranked but not funded (1.5M€) and coordinator of a FET-OPEN proposal in the reserve list (3M€).
  - AWE Systems: 2015-2016 project funded by Fundación BBVA (40k€).
    2016-2018 project funded by Spanish Goverment (44k€).
  - Plasmas: electric propulsion (H2020 project MINOTOR)



## **Introduction**

### Framework of the visit

- The visit has been funded by the Ministry of Economy of Spain under the project "Simulation and Flight Testing of Power Kites Applied to Wind Energy Generation". 44k€. 2016-2018.
- The project has three objectives:
  - Develop numerical tools for the simulation of Airborne Wind Energy Systems (AWEs).
  - Give the (very) first steps toward a technology demonstrator -> Flight Testing.
  - Disseminate AWEs in Spain and make networking with consolidated groups.
- Participants: Dr. G. Sánchez-Arriaga (UC3M, PI), Mr. R. Borobia-Moreno (INTA), and Dr. R. Schmehl (TU Delft)



## **Simulation**



## 2.1 Development of kite simulators

### **Introduction**

- The modellization and dynamic simulation of AWEs are complex tasks because they involve several interlinked bodies, aerodynamic models, optimal control laws determination,....
- The design of AWEs is an iterative process that may involve simulators with different degrees of complexity and accuracy.
- Attention should be paid to the tether because realistic values of the Young's modulus yields to stiff equations.
- There are three approaches
  - Work with the stiff equations (use implicit integrators and solve a heavy problem).
  - Use non-realistic values for the tether stiffness (normally used by lumped-mass-models).
  - Take the infinite stiffness tether limit (bar-models)



## 2.1 Development of kite simulators

### **Bar-Based Kite Simulators**

- Advantages:
  - The fast longitudinal oscillations of the tethers are eliminated.
  - The resulting set of equations have a good behavior (non stiff).
  - The results are reliable because real tether stiffness is very high.
- Disadvantages:
  - The implementation is not straightforward (see below).
  - Rigid kites with more than three tethers are hyperstatics (more unknowns than equations).

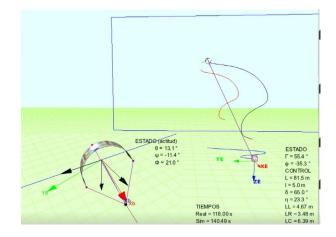
### Implementation of Bar-Based Kite Simulator

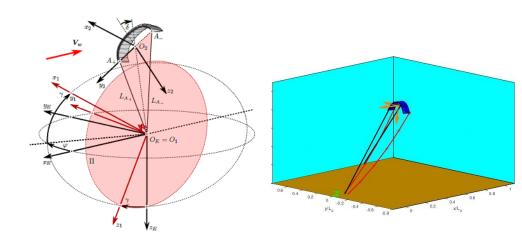
- Classical Mechanics: Newton Law + Constraints
  - Easy implementation but ODEs + Nonlinear Algebraic Equations.
- Analytical Mechanics: Euler-Lagrange or Hamilton Equations
  - Hard implementation but just ODEs.



### LAKSA SIMULATION PACKAGE

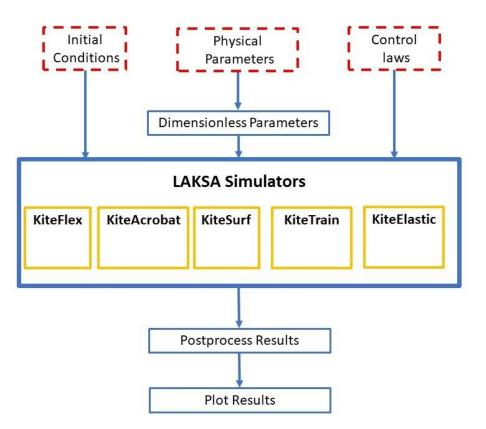
	KiteFlex	KiteAcrobat	KiteSurf	KiteTrain	KiteElastic
System	Rigid Aircraft 1 flexible tether, bridle, generators	Rigid Aircraft 2 inelastic tethers	Rigid Aircraft 2 rigid + 2 elastic tethers	N Aircraft 2N rigid tethers	Arbitrary number of aircraft and tethers
Language	Matlab,Fortran Paralelizado	Matlab	Matlab	Matlab	Matlab
Application	FlyGen & GroundGen	Traction	UC3M Experimental Setup	FlyGen	Generic Systems





LAKSA is available at https://github.com/apastor3/laksa

## LAKSA Architecture



Wish list	LAKSA Solution
Robust	Lagrangian + Minimal coordinate approach (pure system of ODEs)
Non-stiff	Inelastic tethers (fast longitudinal oscillations are removed)
Efficient	The ODEs were found analytically
Reliable	The code passed through several tests



## **Flight Testing**



# 2.2 Flight Testing

- Short term goals:
  - get real data about the state of the kite and the tethers.
  - get knowledge on experimental activities.
- Medium-term goals:
  - mix real data and simulations to characterize the aerodynamic coefficients of the kite (estimation-before-modeling technique).







# 2.2 Flight Testing

### On-board instruments:

- Inertial navigation unit (GPS, accelerometer, gyroscopes)
- Pitot tube.

### On-ground instruments:


- Load cells
- Position sensors
- Weather station


### Methodology:


- Iterative process: starting with cheap and low-quality sensors followed by upgrading phases.
- We are now working with the second iteration.




## 2.2 First iteration











## 2.2 Second Iteration



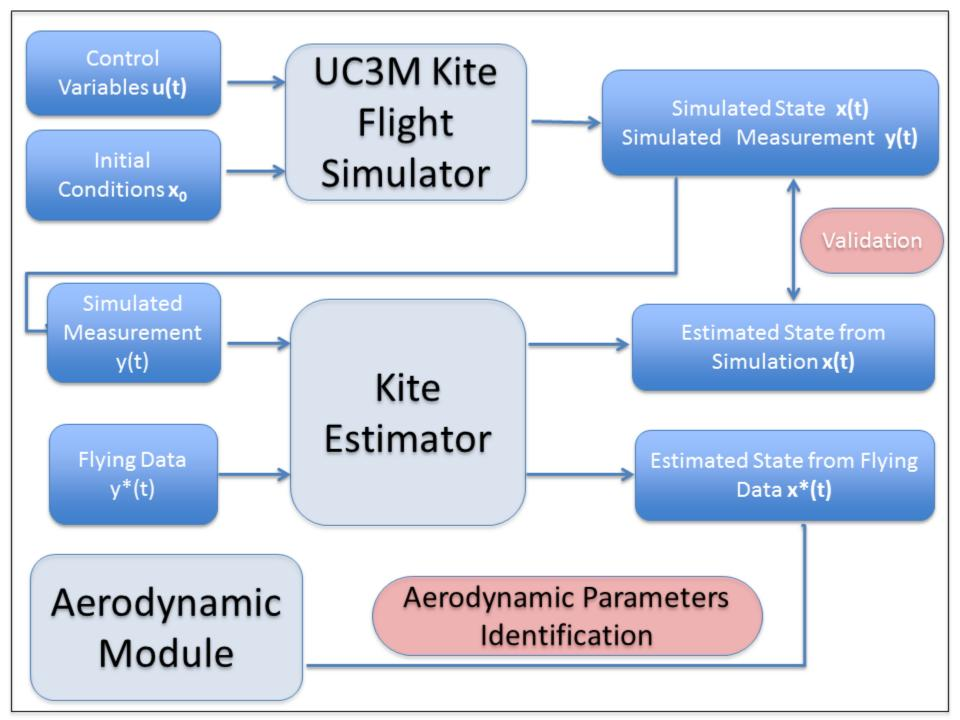


## 2.2 Second Iteration









## **Dissemination**



## 2.3 Dissemination and networking

- Spain has started late the research on AWEs.
- Apparently, UC3M is the only active group on AWEs in Spain.
- One of the goals of the project is to disseminate AWEs technologies among both general public, students, and scientific audience.
- Up to now the project has connected UC3M with several institutions (TU Delft, University of Freiburg, INTA, Politecnico of Torino, and Kyushu University).
- The following actions were carried out:
  - Organization of an exposition at Semana de la Ciencia de Madrid 2016 (also in November 2017).
  - 1 ongoing PhD thesis, 2 Master thesis, and 6 B.S thesis.
  - Mr. Hiroki Endo Kyushu Sangyo University visited us in 2017.
  - Dr. Antonello Cherubini visited us in 2017 and delivered a course.



### 3. Objectives of the visit and work plan at University of Freiburg

### • Objectives of the visit:

- Interact with researchers from University of Freiburg, share information, and look for sinergies.
- Get your first-hand opinion about our simulators.
- If you wish, share with you our Matlab codes and give support on how to use them.

### • Work Plan is open but there are already some ideas....

- Comparison of LAKSA modules with your code (efficiency, computational cost, robustness, ....)
- Link LAKSA with close-loop controllers and optimal solvers.



# Publications on AWE Systems

- 1. G. Sánchez-Arriaga. Dynamics and control of singled-line kite. The Aeronautical Journal, 2006.
- 2. L. Salord and G. Sánchez-Arriaga. Flight dynamics and stability of kites in steady and unsteady wind conditions, J. Aircraft 52, 660-666, 2015
- 3. J. Alonso Pardo and G. Sánchez-Arriaga. A kite model with bridle control for wind power generation, J. Aircraft 52, 3, 917-923, 2015.
- 4. A. Pastor-Rodríguez, G. Sánchez-Arriaga, M. Sanjurjo-Rivo, Modeling and Stability Analysis of Tethered Kites at High Altitudes, J. of Guidance, Control, and Dynamics, 40, 8, 1892-1901, 2017.
- 5. G. Sánchez-Arriaga, M. García-Villalba, and R. Schmehl, Modeling and Dynamics of a Two-Line Kite, Applied Mathematical Modelling 47:473–486, 2017.
- 6. G. Sánchez-Arriaga, A. Pastor-Rodríguez, R. Borobia-Moreno, and R. Schmehl, A constraintfreeflight simulator package for airborne wind energy systems, Journal of Physics Conf. Series, 062018, 2018.
- R. Borobia-Moreno, G. Sánchez-Arriaga, A. Serino, and R. Schmehl, Flight Path Reconstruction and Flight Test of Four-line Power Kites, Journal of Guidance, Control and Dynamics, 2018.
- 8. A Lagrangian Flight Simulator for Airborne Wind Energy System, G. Sánchez-Arriaga, A. Pástor-Rodríguez, M. Sanjurjo-Rivo, and R. Schemehl, submited.

